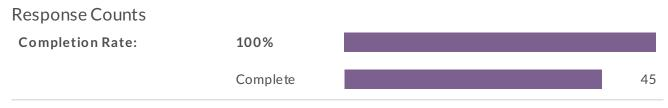
This report is filtered

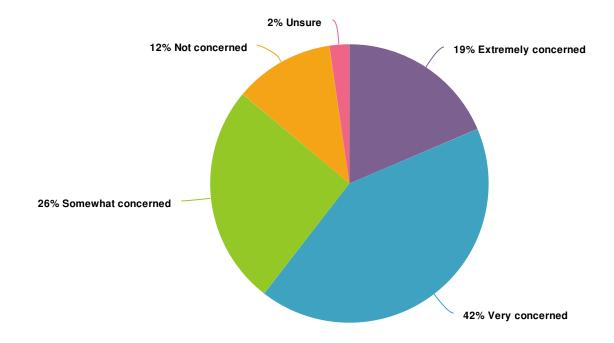
Only show: #14 Question "Which of these best describes your area of specialty?" is one of the following answers ("Internal medicine")

HOM COVID Survey - Specialties



Totals: 45

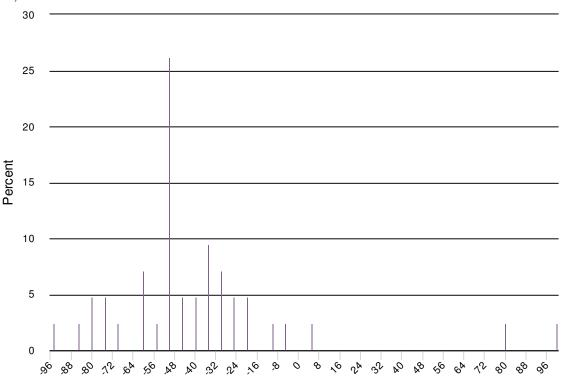
1. How concerned are you about your practice's financial health during and after the COVID-19 pandemic?



Value	Percent	Responses
Extremely concerned	18.6%	8
Very concerned	41.9%	18
Somewhat concerned	25.6%	11
Not concerned	11.6%	5
Unsure	2.3%	1

Totals:43

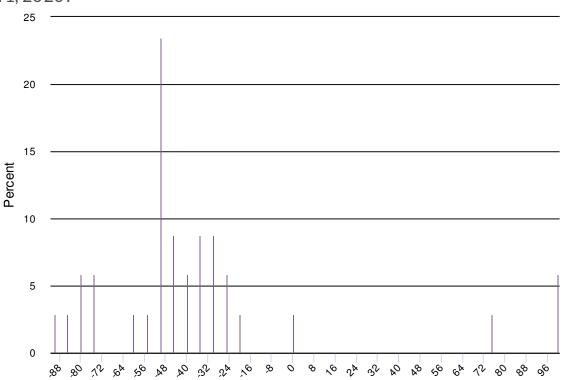
2. Across all your lines of service, how has your volume of patients changed since March 1, 2020?



Statistics

Min	-95
Max	100
Average	-39.6
StdDev	35.8
Skipped	-
Total Responses	42

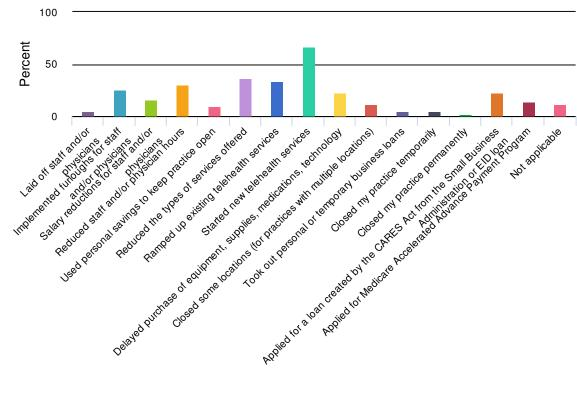
3. Across all your lines of service, how have your practice charges changed since March 1, 2020?



Statistics

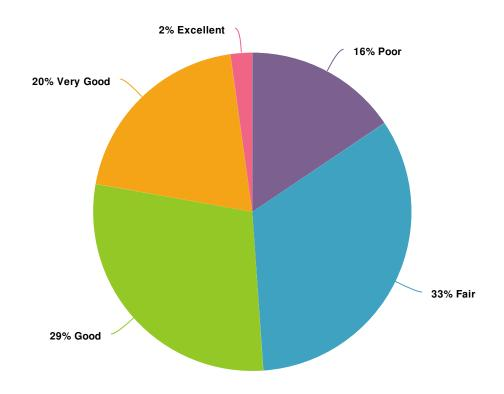
Min	-90
Max	100
Average	-35.4
StdDev	44.1
Skipped	-
Total Responses	34

4. What actions has your practice had to take as a result of the COVID-19 crisis? (check all that apply)



Value	Percent	Responses
Laid off staff and/or physicians	4.5%	2
Implemented furloughs for staff and/or physicians	25.0%	11
Salary reductions for staff and/or physicians	15.9%	7
Reduced staff and/or physician hours	29.5%	13
Used personal savings to keep practice open	9.1%	4
Reduced the types of services offered	36.4%	16
Ramped up existing telehealth services	34.1%	15
Started new telehealth services	65.9%	29
Delayed purchase of equipment, supplies, medications, technology	22.7%	10
Closed some locations (for practices with multiple locations)	11.4%	5
Took out personal or temporary business loans	4.5%	2
Closed my practice temporarily	4.5%	2
Closed my practice permanently	2.3%	1
Applied for a loan created by the CARES Act from the Small Business Administration or EID loan	22.7%	10
Applied for Medicare Accelerated Advance Payment Program	13.6%	6
Not applicable	11.4%	5

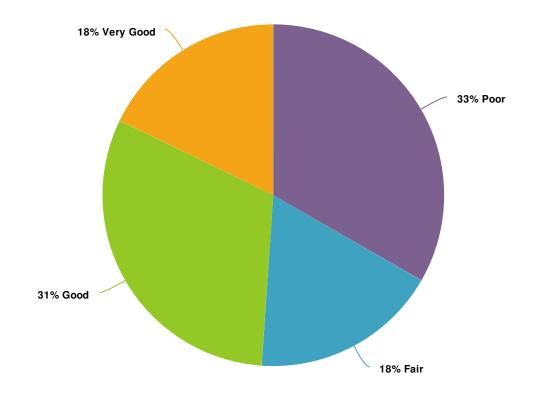
5. How would you describe your access to PPE?



Value	Percent	Responses
Poor	15.6%	7
Fair	33.3%	15
Good	28.9%	13
Very Good	20.0%	9
Excellent	2.2%	1

Totals: 45

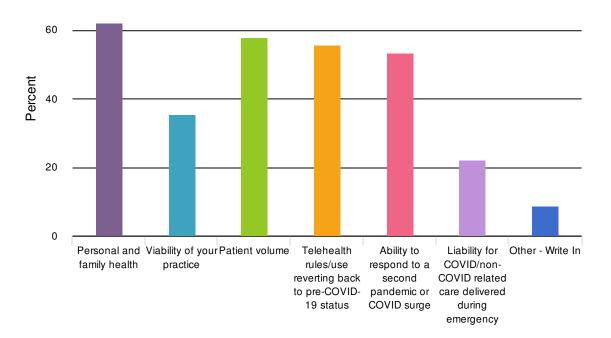
6. How would you describe your access to testing?



Value	Percent	Responses
Poor	33.3%	15
Fair	17.8%	8
Good	31.1%	14
Very Good	17.8%	8

Totals: 45

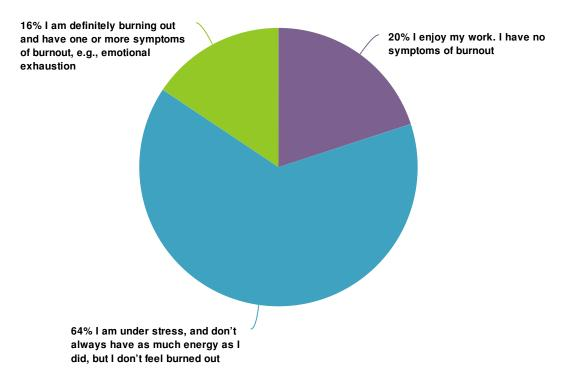
7. What are you concerned about moving forward?



Value	Percent	Responses
Personal and family health	62.2%	28
Viability of your practice	35.6%	16
Patient volume	57.8%	26
Telehealth rules/use reverting back to pre-COVID-19 status	55.6%	25
Ability to respond to a second pandemic or COVID surge	53.3%	24
Liability for COVID/non-COVID related care delivered during emergency	22.2%	10
Other - Write In	8.9%	4

Other - Write In	Count
Diminished hospital support to our hospitalist practice	1
The "new" delivery of health care in lieu of face-to-face visits	1
dealing with racial/ethnic inequities related to COVID	1
my patients health and wellbeing mostly	1
Totals	4

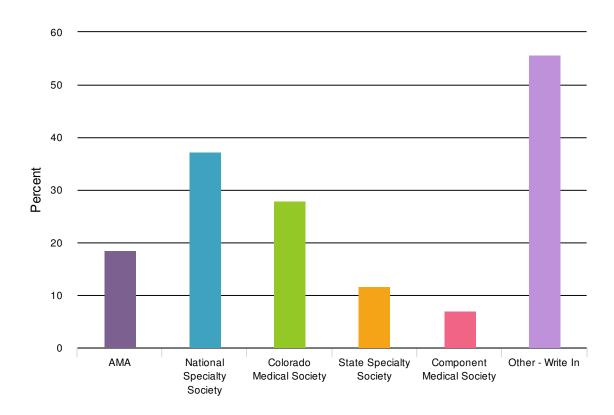
8. The COVID-19 crisis has had a psychological impact on nearly every individual. How are you doing personally at this time? Using your own definition of "burnout," please select one of the answers below:



Value	Percent	Responses
lenjoy my work. I have no symptoms of burnout	20.0%	9
I am under stress, and don't always have as much energy as I did, but I don't feel burned out	64.4%	29
I am definitely burning out and have one or more symptoms of burnout, e.g., emotional exhaustion	15.6%	7

Totals: 45

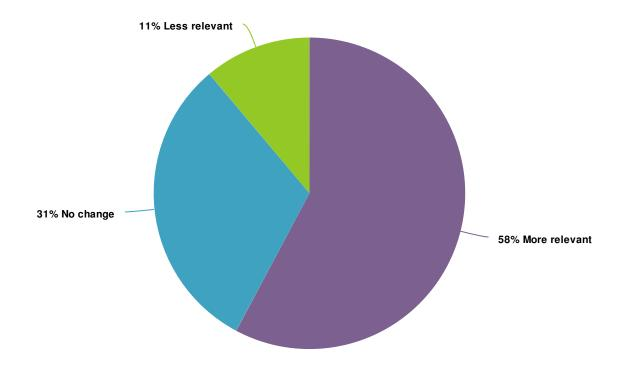
9. Which organizations have you turned to the most for information and collaboration during this crisis? (check all that apply)



Value	Percent	Responses
AMA	18.6%	8
National Specialty Society	37.2%	16
Colorado Medical Society	27.9%	12
State Specialty Society	11.6%	5
Component Medical Society	7.0%	3
Other - Write In	55.8%	24

Other - Write In	Count
CDC	3
ACP and Mesa County Health Department	1
ACP national	1
AMDA,CDC,Banner Health, Good Samaritan	1
Amer College of Physicians	1
American College of Physicians	1
CDC website; VuMedi; various CME	1
CDC, ACP, CDPHE	1
CDC, SCCM	1
CDPHE	1
CNN	1
CPMG leadership	1
Colorado Medical Directors Association	1
Kaiser keeps staff informed	1
MDVIP	1
None	1
Physician Health Partners	1
UCHealth	1
Up to date, NEJM	1
cdc	1
none	1
society of Hospital medicine; society of CC medicine; uptodate	1
Totals	24

10. Given the need for a centralized hub of resources and problem solving, how has your perception of the role/identity of medical societies changed during this crisis?



Value	Percent	Responses
More relevant	57.8%	26
No change	31.1%	14
Less relevant	11.1%	5

Totals: 45

11. Thinking about how your medical societies devote their resources over the next two years, how significantly should the they address the following issues?

	As much attention as possible	A lot of attention	Some attention	No attention	Not sure	Responses
The state's preparedness for future emergencies/pandemics Count Row %	11 24.4%	29 64.4%	5 11.1%	0	0 0.0%	45

	attention as possible	A lot of attention	Some attention	No attention	Not sure	Responses
The PPE supply chain's ability to handle future emergencies/pandemics Count Row %	15 33.3%	23 51.1%	7 15.6%	0 0.0%	0 0.0%	45
Telehealth expansion, ease of use, and reimbursement parity Count Row %	19 42.2%	19 42.2%	5 11.1%	2 4.4%	0	45
Appropriateness of health professionals' scope of practice Count Row %	4 9.1%	8 18.2%	24 54.5%	6 13.6%	2 4.5%	44
Viability of physician- owned practices Count Row %	11 24.4%	22 48.9%	10 22.2%	0	2 4.4%	45
Employed physician relations with administration in hospitals or other systems Count Row %	6 14.0%	15 34.9%	14 32.6%	2 4.7%	6 14.0%	43
Insurance companies earn all the income while physicians accept all the risk. Count Row %	1 100.0%	0 0.0%	0 0.0%	0 0.0%	0 0.0%	1

As much

	As much attention as possible	A lot of attention	Some attention	No attention	Not sure	Responses
Maintaining the trust from our patients/communities that we regained during COVID, i.e. upholding our compact with society to put the patient's interests first. Count Row %	1 100.0%	0 0.0%	0 0.0%	0 0.0%	0 0.0%	1
Totals						

Totals

Total Responses 45

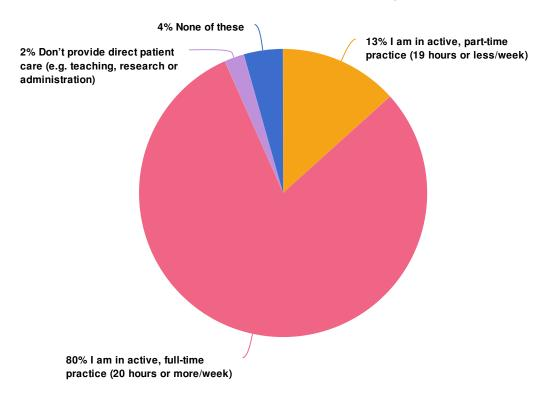
12. Do you have any other thoughts/concerns that you would like to share with us? (open ended)



ResponseID	Response

151	no
196	I am concerned that we are opening up without a good plan of following positive patients. Glad CMS is working on getting doctors involved in contact tracing.
287	Thanks to CMS for providing high quality updates, panel discussions, and website for up-to-date informationexcellent job!
356	Corporate hosp employed phy is largely a disaster for medicine and patient care becoming less available and worse
415	1. Loss of connectivity with CMS colleagues due to the fact that very few CMS councils, committees and work groups have met due to COVID. 2. Loss of opportunities to engage with students and residents and their training institutions. 3. Physician burnout and lack of wellbeing will show up in new ways. Are we ready? 3. Lack of personal involvement with CMSI applaud the website and webinars yet don't feel I have input or influence. 4. Redundancy of some component meetings with CMS, both in the material presented and holding meetings on the same nights as CMS.
418	nno

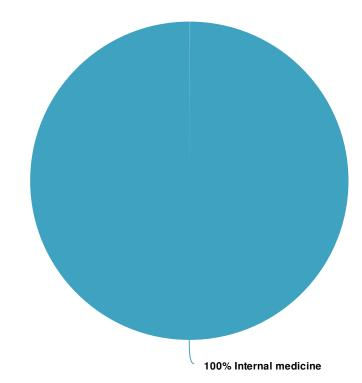
13. Do you consider yourself to be any one of the following?



Value	Percent	Responses
I am in active, part-time practice (19 hours or less/week)	13.3%	6
I am in active, full-time practice (20 hours or more/week)	80.0%	36
Don't provide direct patient care (e.g. teaching, research or administration)	2.2%	1
None of these	4.4%	2

Totals: 45

14. Which of these best describes your area of specialty?

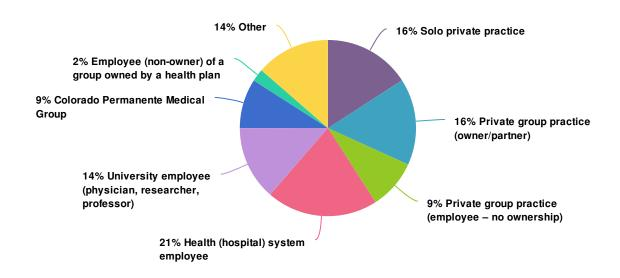


Value	Percent	Responses
Internal medicine	100.0%	45

Totals: 45

Other - Please specify	Count
Totals	0

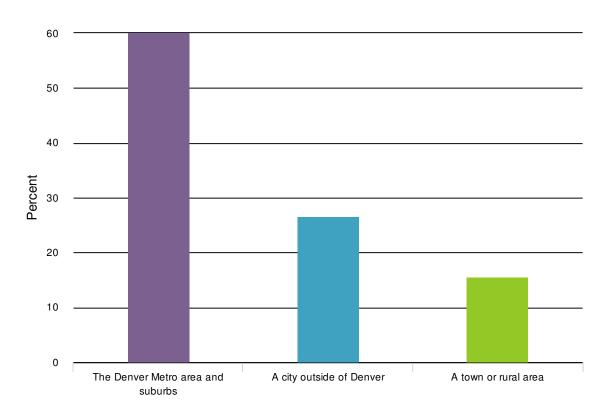
15. Which of the following best describes your main practice?



Value	Percent	Responses
Solo private practice	15.9%	7
Private group practice (owner/partner)	15.9%	7
Private group practice (employee – no ownership)	9.1%	4
Health (hospital) system employee	20.5%	9
University employee (physician, researcher, professor)	13.6%	6
Colorado Permanente Medical Group	9.1%	4
Employee (non-owner) of a group owned by a health plan	2.3%	1
Other	13.6%	6

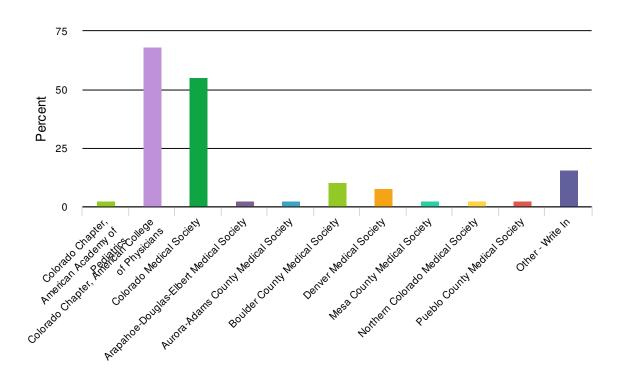
Totals:44

16. Do you MOSTLY practice in... (Please check all that apply if you practice in more than one location)



Value	Percent	Responses
The Denver Metro area and suburbs	60.0%	27
A city outside of Denver	26.7%	12
A town or rural area	15.6%	7

 $17.\, To\, which\, of\, the\, following\, medical\, societies\, do\, you\, belong?$ (Please check all that apply)



Value	Percent	Responses
Colorado Chapter, American College of Physicians	68.4%	26
Colorado Medical Society	55.3%	21
Boulder County Medical Society	10.5%	4
Denver Medical Society	7.9%	3
Other - Write In	15.8%	6
Colorado Chapter, American Academy of Pediatrics	2.6%	1
Arapahoe-Douglas-Elbert Medical Society	2.6%	1
Aurora-Adams County Medical Society	2.6%	1
Mesa County Medical Society	2.6%	1
Northern Colorado Medical Society	2.6%	1
Pueblo County Medical Society	2.6%	1

Other - Write In	Count
CAMDA	1
Delta County Medical Society	1
Mile High Medical Society	1
Rocky Mountain Chapter, Society of Hospital Medicine	1
Society for General Internal Medicine	1
american college of physicians	1
Totals	6